

THE LG EXPERIENCE

LANCASTER GENERAL HEALTH

MARCH 2022



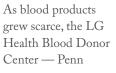
LG HEALTH BLOOD DONOR CENTER & HUP

COLLABORATE ON BLOOD DRIVE

The national blood supply crisis has affected hospitals and health systems across the country in recent months, including the University of Pennsylvania Health System (Penn Medicine).

The Penn Medicine Lancaster General Health Blood Donor Center historically collects blood donations in Lancaster to ensure patients have adequate access to blood in moments of need; whereas, other Penn Medicine hospitals traditionally rely on the American

Red Cross for their blood supply. As blood products grew scarce, the LG



Medicine's only active blood donor center – partnered with Penn Transfusion Medicine to hold two all-day blood drives at the Hospital of the University of Pennsylvania's (HUP) Pavilion — one on Saturday, Jan. 22, and one on Saturday, Feb. 5. The LG Health blood donor center and the team at HUP used equipment, materials and staff from both locations to collect as many units as possible per hour.

Donor Center
employees traveled
to Philadelphia,
with some staff
arriving the night
before each
blood drive, to
prepare for the
Saturday events.
Thanks to their
commitment,

passion and resilience, the team collected a total of 153 units of blood from 180 individuals. All products were then sent back to the Lancaster General Hospital (LGH) Blood Bank for final processing.

LG Health blood
team at HUP used
and staff from
lect as many units as

LG Health Blood
Donor Center
employees traveled
to Philadelphia,
with some staff


"The blood drive held at HUP was a h

"The blood drive held at HUP was a huge success and we have the graciousness and hard work of our LG Health Blood Donor team and the LGH Blood Bank to thank for that," said **Brian Stambaugh**, director, laboratory operations, Penn Medicine Lancaster General Health. "They deserve to be recognized for going above and beyond to help patients in need — and this collaboration shows the benefit of being a part of the greater Penn System."

To read more about the collaboration between LG Health and HUP on blood donation, visit HUPdate's online newsletter.



- Clarisa Armstrong, Phlebotomist
- Charles Connon, Recruiter
- Hirut Amante, RN
- Jeanne Eckman, RN
- Jessica Lowe, Phlebotomist
- Katlyn Mowery, RN
- Katrina Fausnacht, RN
- Linda Conover, Phlebotomist
- Lori Topper, manager, Laboratory Operations
- Meagan Andrews, Phlebotomist
- Melanie Donmoyer, Phlebotomist
- Natali Giourtis, LPN
- Shauna McCauley, Supervisor
- Tisha Tipton, RN
- Yancel Morales, Phlebotomist



CEO MESSAGE

JOHN J. HERMAN, MBA, FACHE, CEO, PENN MEDICINE LANCASTER GENERAL HEALTH

While we might recognize the need to prioritize self-care, that can be challenging with the many other seemingly unrelenting demands on our time and energy, particularly during the past few months. Sometimes we just don't know where to start.

Over the last few years, I have been fortunate to work with a coach, Greg Hiebert, whose insight and guidance have helped me find the balance I need to keep personal health and well-being as a priority. I especially appreciate Greg's seven self-care strategies, which are easy to incorporate into our busy lives. I'd like to share those strategies with you here.

If you commit to making Greg's seven self-care strategies a habit, they will soon become part of your daily routine. I think you will find that the potential benefits to your personal health and well-being are immeasurable.

- Cultivate positive emotions. Happiness is a choice that each one of us can make.
 Spend a short time each day reflecting on three to five positive experiences a practice called "hunting for the good."
- 2. Live with greater purpose and deeper meaning. Stay connected to your sense of purpose and reason for being, both personally and professionally. Think about when you feel most alive, excited and passionate. What is your big "why" for working in health care and pursuing your own personal goals?
- **3. Deepen social bonds and empathy.** Build nurturing relationships with people who have played an important part in your life. Authentic connections come only when we have the courage to be vulnerable and open to the support, help and insight from others.
- **4. Reflect and express gratitude and appreciation.** Keep a gratitude journal where you write down three to five things, large or small, for which you are thankful each day. Express your appreciation to others in a handwritten note or another concrete way.
- **5. Promote hope and optimism.** Reflect on your best possible self and your best possible day, and think about how you can make each a reality. Having clear goals and the determination and plan to achieve them creates hope.
- 6. Be mindful. Set aside a few minutes at least twice each day to de-stress and create emotional and mental distance from the many demands on your time, energy and attention. Put this time on your calendar and respect it as much as any other important meeting.
- 7. Move your body throughout the day. Start each day with some form of movement. Once you begin work, take breaks every 60 to 90 minutes, at lunch and at the end of the day to get up and move by stretching, doing yoga or taking the stairs.

IN THIS ISSUE

LG Health Blood Donor Center & HUP Collaborate on Blood Drive

A Testing Change Leads to Greater Health Equity

LG Health Employee's Art Featured in "A Celebration of Art & Life" in Philadelphia

American Heart Association Makes Life Saving Donation to WBH

A TESTING CHANGE LEADS TO **GREATER HEALTH EQUITY**

For more than two decades, common calculations used to estimate kidney function, or the estimated glomerular filtration rate (eGFR), have included race — Black and non-Black — as a variable.

In fall 2021, a task force established by the National Kidney Foundation and the American Society of Nephrology, backed by research from the Perelman School of Medicine at the University of Pennsylvania, recommended that race no longer be used in eGFR test results — ultimately promoting health equity and increasing Black patients' access to kidney transplants.

Penn Medicine Lancaster General Health stopped using race when reporting eGFR findings on November 29, 2021.

The clinical change was identified as a key priority for Penn Medicine's Action for Cultural Transformation (ACT)

strategic plan that launched in 2020. Through the ACT, the health system's goal is to bring together as many diverse voices as possible to identify key goals and provide fresh insight on actions that will strengthen our organization.


Understanding the Need for Change

"Black patients are at higher risk for developing kidney failure that requires dialysis or kidney transplant and have a higher prevalence of diabetes and hypertension, which are major drivers of disproportionate chronic kidney disease burdens," said Christina Pierre, PhD, a clinical chemist and section director of clinical chemistry testing, who spearheaded the implementation of the new eGFR equations at Penn Medicine Lancaster General Health.

The common eGFR equations estimate kidney function based on measured creatinine levels while also considering a patient's age, gender and race.

With the former measurement practice, eGFR equation assigned a higher estimated kidney function to Black patients compared to non-Black patients at the same serum creatinine concentration. This meant that a Black patient needed to reach a higher creatinine level than non-Black patients to be referred for a nephrology consult, or to be put on the kidney transplant waitlist.

"Algorithms, risk scores and calculations that incorporate race, such as the two most commonly used eGFR equations, are utilized in multiple areas of medicine. The practice of using race to infer and/or assign physiologic attributes is flawed for several reasons," Pierre added.



"Race correlates with ancestry, but imperfectly so. Physical attributes such as skin color should not be used as a surrogate for genetics."

Eliminating the use of the racial multiplier in eGFR testing and introducing alternative testing methods are helping to substantially reduce racial bias in kidney treatment.

"This change is a small but historic step in providing more equitable care for our patients," said Pierre.

LG HEALTH EMPLOYEE'S ART FEATURED IN "A Celebration of Art & Life" IN PHILADELPHIA



▶ Chesapeake Bay by Lois Derosa is an abstract art piece that will be featured in the Perelman Celebration of Life & Art exhibit in early this year.

While Lois Derosa, administrative assistant for the Diagnostic Imaging Department at Penn Medicine Lancaster General Hospital, has always enjoyed art, it was only a few years ago when she took a class in a Lancaster art gallery to learn about fluid art.

"Fluid art" or "liquid pour" is a technique that involves combining paint colors into a cup and pouring them onto the canvas to create an abstract art piece. "It's similar to the waves of water in the ocean or bay," Derosa noted.

Derosa, who grew up in Maryland along the Chesapeake Bay, finds that the movement and colors of the water bring her a sense of peace and rejuvenation.

Using her new-found knowledge and inspired by her time growing up on the Maryland coast, Derosa created Chesapeake Bay, a fluid art display that

resembles the waves that she loves. In November 2021, her abstract art piece was chosen to be featured in Penn Medicine's Perelman Celebration of Life & Art exhibit in early 2022. Once the artwork is displayed in the exhibit, it will be open for purchase.

This exhibit, which features employee artwork from across the Health System, was very competitive, attracting more than 100 artists who submitted more than 400 pieces of work.

"It is a great honor to have my art recognized at the Perelman exhibit and I love that the exhibit displays the talent our fellow colleagues have — talent that we may not get to witness in our traditional job roles," said Derosa.

AMERICAN HEART ASSOCIATION Makes Life-Saving Donation to WBH

The American Heart Association recently donated 60 Infant CPR Anytime training kits to Penn Medicine Lancaster General Health's Women & Babies Hospital. The donation was made possible with support from Orthopedic Associates of Lancaster (OAL), as part of its sponsorship of the Lancaster Heart Ball.

"New parents taking babies home with medical conditions need support to make that transition as smooth as possible," said Bill Weik, CEO of OAL. "Being able to supply the CPR training kits to parents not only teaches them a life-saving skill, but gives them peace of mind. OAL is proud to support the American Heart Association and its organization's benefits to so many in need, in their work both nationally and internationally."

In the event of cardiac arrest, Immediate Cardiopulmonary Resuscitation or CPR — can double or triple the chances of survival for adults and infants.

The CPR Anytime kits teaches parents safe infant CPR techniques using the American Heart Association's research-proven "practicewhile-watching" technique. This approach enables the parent to practice on a manikin while observing a demonstration of the skills in the video. Each kit contains both English- and Spanish-language instructions that cover infant CPR, relief of infant choking and calling for help.



THE LG EXPERIENCE

EDITORIAL STAFF

Director of Public Relations and Corporate

Graphic Designer

ADMINISTRATION

Vice President, Public Affairs

iate Vice President, Communications

Rachel Ewing

Senior Editorial Director

Meredith Mann Publications Director

CONTACT THE LG EXPERIENCE AT:

Department of Public Relations and **Corporate Communications** caster General Health 555 North Duke Street Lancaster, PA 17602

phone: 717.544.5771 pennmedicine.upenn.edu

The LG Experience is published monthly for LG Health employees. Access The LG Experience online at PennMedicine.org/LGExperience.

